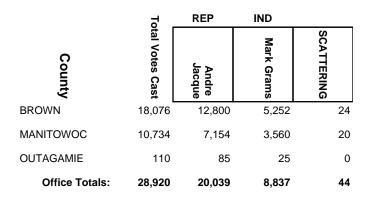
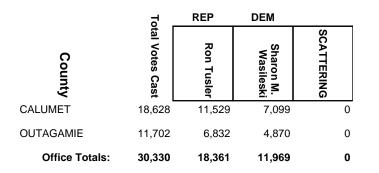
## WEC Canvass Reporting System County by County Report 2016 General Election

5		REP	DEM	
County	Total Votes Cast	Joel Kitchens	Lynn Utesch	SCATTERING
BROWN	4,984	3,146	1,835	3
DOOR	17,459	10,100	7,348	11
KEWAUNEE	10,680	6,649	4,031	0
MANITOWOC	224	149	75	0
Office Totals:	33,347	20,044	13,289	14


### 2016 General Election



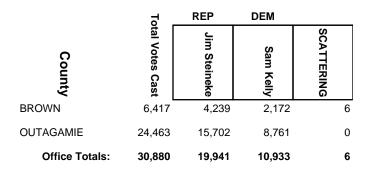
#### **2016 General Election**



#### **2016 General Election**



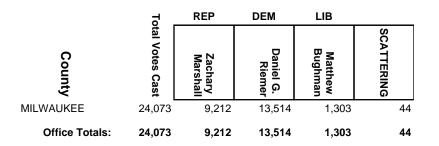
#### **2016 General Election**




## **2016 General Election**

	5	REP	DEM	
County	Total Votes Cast	Gary Tauchen	William James Switalla	SCATTERING
BROWN	2,968	2,110	857	1
OCONTO	0	0	0	0
OUTAGAMIE	4,602	3,149	1,453	0
SHAWANO	15,443	10,895	4,548	0
WAUPACA	3,629	2,536	1,086	7
Office Totals:	26,642	18,690	7,944	8


### **2016 General Election**




### **2016 General Election**




### **2016 General Election**




## 2016 General Election



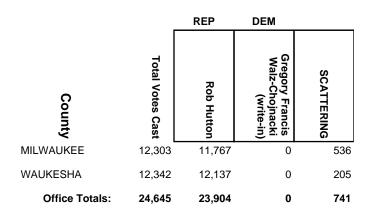
## 2016 General Election



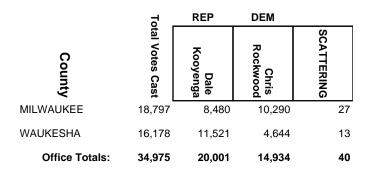
### **2016 General Election**



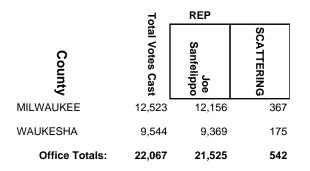
### WEC Canvass Reporting System County by County Report 2016 General Election




### 2016 General Election




## 2016 General Election




### **2016 General Election**




## 2016 General Election



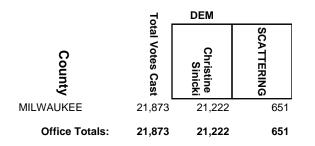
### **2016 General Election**




### **2016 General Election**



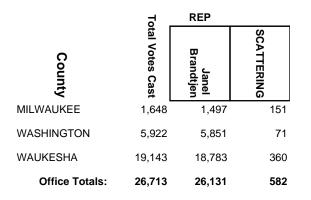
### **2016 General Election**



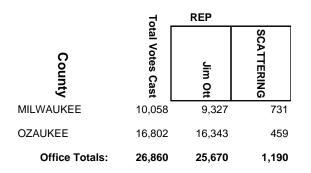
### **2016 General Election**



# 2016 General Election



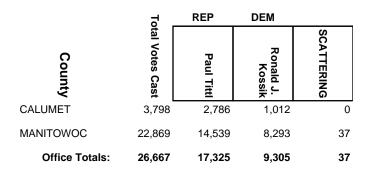
### WEC Canvass Reporting System County by County Report 2016 General Election



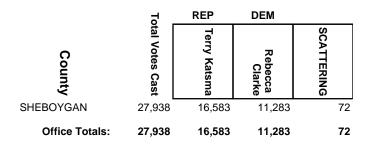
### WEC Canvass Reporting System County by County Report 2016 General Election

	7	REP	
County	Total Votes Cast	Dan Knodl	SCATTERING
MILWAUKEE	6,804	6,343	461
OZAUKEE	4,760	4,624	136
WASHINGTON	10,234	10,019	215
WAUKESHA	3,127	3,061	66
Office Totals:	24,925	24,047	878

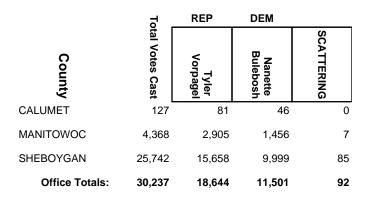
### 2016 General Election



#### **2016 General Election**




## 2016 General Election



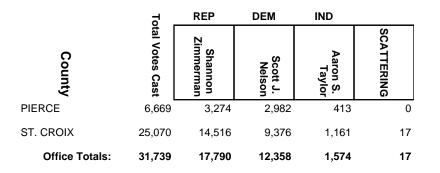
## **2016 General Election**

	5	REP	DEM	IND	
County	Total Votes Cast	Adam Jarchow	Jeff Peterson	Vincent Zilka	SCATTERING
BURNETT	4,815	2,886	1,516	413	0
POLK	20,873	12,597	7,315	961	0
ST. CROIX	3,344	2,129	1,006	206	3
Office Totals:	29,032	17,612	9,837	1,580	3

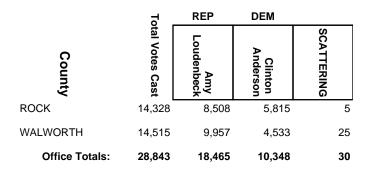
#### **2016 General Election**



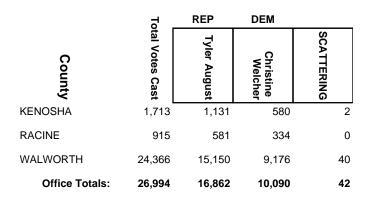
#### **2016 General Election**



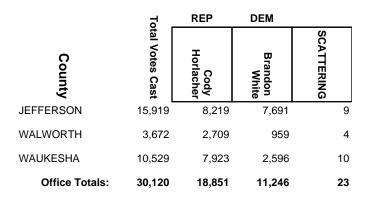
## **2016 General Election**



## 2016 General Election



### 2016 General Election



## **2016 General Election**

	то		DEM	
County	Total Votes Cast	Rob Swearingen	Matthew N. Michalsen	SCATTERING
FLORENCE	2,482	1,755	727	0
FOREST	1,209	811	397	1
ONEIDA	18,871	11,395	7,458	18
VILAS	11,867	7,725	4,133	9
Office Totals:	34,429	21,686	12,715	28

## **2016 General Election**

	5	REP	DEM	
County	Total Votes Cast	Mary Czaja	Renea Frederick	SCATTERING
LANGLADE	8,341	5,901	2,439	1
LINCOLN	14,157	8,903	5,241	13
MARATHON	1,761	1,258	501	2
ONEIDA	2,071	1,337	728	6
SHAWANO	1,878	1,223	655	0
Office Totals:	28,208	18,622	9,564	22

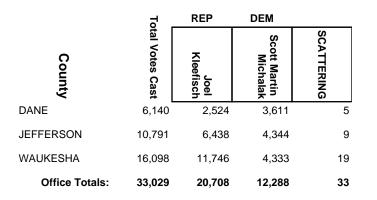
## **2016 General Election**

County	Total Votes Cast	Jeffrey L. Mursau	SCATTERING			
FOREST	2,319	2,307	12			
LANGLADE	1,124	1,118	6			
MARINETTE	8,147	8,147	0			
MENOMINEE	541	541	0			
OCONTO	9,300	9,300	0			
SHAWANO	1,486	1,486	0			
Office Totals:	22,917	22,899	18			

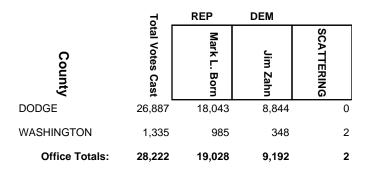
## 2016 General Election

	7	REP	DEM	
County	Total Votes Cast	John Jagler	Jordan Turner	SCATTERING
COLUMBIA	2,558	1,212	1,340	6
DANE	7,809	3,624	4,177	8
DODGE	8,018	5,741	2,277	0
JEFFERSON	10,463	7,244	3,196	23
Office Totals:	28,848	17,821	10,990	37

#### 2016 General Election



#### **2016 General Election**



### **2016 General Election**

	5	REP	DEM	
County	Total Votes Cast	Kevin Petersen	Dmitri Martin	SCATTERING
OUTAGAMIE	630	377	253	0
SHAWANO	5	3	2	0
WAUPACA	21,513	13,849	7,653	11
WAUSHARA	5,530	3,637	1,893	0
Office Totals:	27,678	17,866	9,801	11

## **2016 General Election**

	5	REP	IND	
County	Total Votes Cast	Joan Ballweg	Bradley Pearson	SCATTERING
ADAMS	5,028	3,138	1,889	1
COLUMBIA	970	620	346	4
FOND DU LAC	3,984	2,787	1,197	0
GREEN LAKE	8,145	6,280	1,862	3
JUNEAU	0	0	0	0
MARQUETTE	5,847	4,152	1,691	4
SAUK	1,079	693	386	0
WAUSHARA	52	41	11	0
Office Totals:	25,105	17,711	7,382	12


### **2016 General Election**

	7	REP	DEM	
County	Fotal Votes Cast	Keith Ripp	George E. Ferriter	SCATTERING
COLUMBIA	18,016	9,908	8,094	14
DANE	2,255	1,170	1,083	2
DODGE	4,710	3,140	1,570	0
FOND DU LAC	1,521	1,211	310	0
GREEN LAKE	776	586	189	1
MARQUETTE	1,449	827	621	1
Office Totals:	28,727	16,842	11,867	18

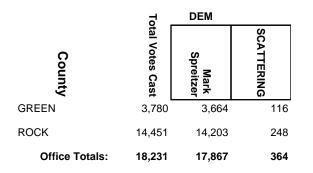
## 2016 General Election

	7	REP	DEM	
County	Total Votes Cast	Allison Hetz	Don Vruwink	SCATTERING
DANE	4,473	1,661	2,808	4
JEFFERSON	3,833	2,312	1,513	8
ROCK	15,291	6,384	8,887	20
WALWORTH	6,054	3,070	2,971	13
Office Totals:	29,651	13,427	16,179	45


#### 2016 General Election




#### **2016 General Election**




#### **2016 General Election**



#### **2016 General Election**



#### **2016 General Election**



### **2016 General Election**

	5	REP	DEM	
County	Total Votes Cast	Travis Tranel	Jesse Bennett	SCATTERING
GRANT	23,725	13,541	10,169	15
IOWA	68	33	35	0
LAFAYETTE	792	452	340	0
RICHLAND	1,833	1,030	800	3
Office Totals:	26,418	15,056	11,344	18


### **2016 General Election**

	5	REP	DEM	
County	Total Votes Cast	Ed Brooks	Art Shrader	SCATTERING
JUNEAU	11,341	7,046	4,288	7
MONROE	717	472	243	2
RICHLAND	4,054	2,019	2,033	2
SAUK	9,250	5,127	4,123	0
VERNON	185	110	75	0
Office Totals:	25,547	14,774	10,762	11

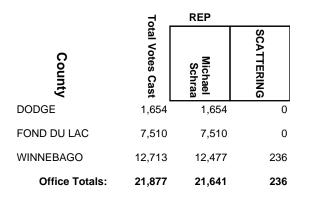
## 2016 General Election

	5_	REP	DEM	
County	Total Votes Cast	Todd Novak	Jeff Wright	SCATTERING
GREEN	7,046	3,606	3,429	11
IOWA	8,169	4,064	4,098	7
LAFAYETTE	6,638	3,761	2,872	5
RICHLAND	1,874	955	919	0
SAUK	3,397	1,526	1,871	0
Office Totals:	27,124	13,912	13,189	23


#### **2016 General Election**



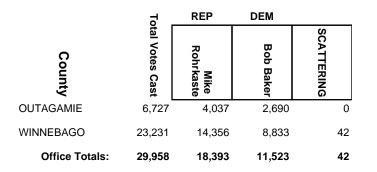
#### **2016 General Election**



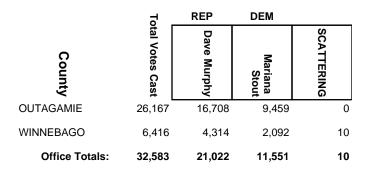
#### **2016 General Election**



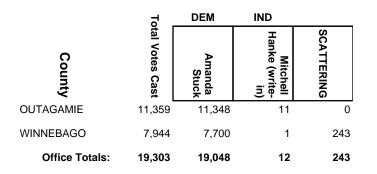
#### **2016 General Election**



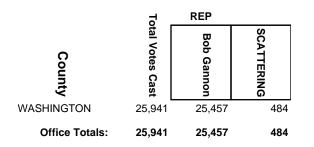
#### 2016 General Election



#### 2016 General Election



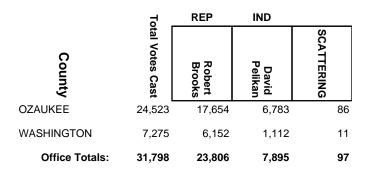
#### **2016 General Election**




# 2016 General Election

	5	REP	
County	Fotal Votes Cast	Jesse Kremer	SCATTERING
CALUMET	2,551	2,551	0
FOND DU LAC	6,382	6,382	0
SHEBOYGAN	3,715	3,680	35
WASHINGTON	13,388	13,234	154
Office Totals:	26,036	25,847	189

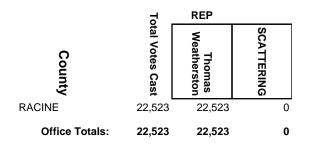
#### **2016 General Election**



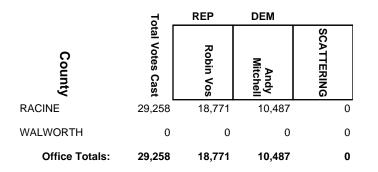
#### **2016 General Election**



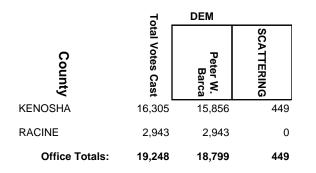
#### 2016 General Election




#### 2016 General Election




#### **2016 General Election**



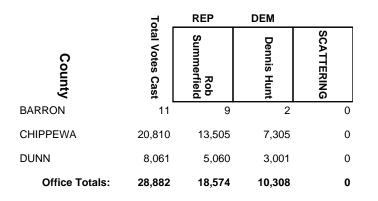
#### **2016 General Election**



#### **2016 General Election**



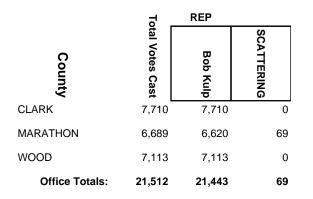
#### 2016 General Election



### **2016 General Election**

	5	REP	DEM	
County	Total Votes Cast	Kathy Bernier	Howard White	SCATTERING
CHIPPEWA	9,744	5,687	4,057	0
CLARK	3,805	2,486	1,319	0
EAU CLAIRE	11,558	6,418	5,108	32
JACKSON	565	336	229	0
TREMPEALEAU	1,251	701	550	0
Office Totals:	26,923	15,628	11,263	32

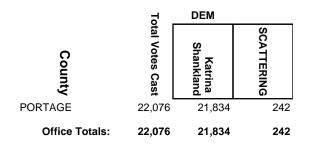
### 2016 General Election



### **2016 General Election**

	5	REP	DEM	
County	Total Votes Cast	Nancy Lynn VanderMeer	Mark Holbrook	SCATTERING
JACKSON	819	578	241	0
MONROE	13,303	8,606	4,683	14
PORTAGE	5,031	2,692	2,336	3
WOOD	8,094	5,087	3,006	1
Office Totals:	27,247	16,963	10,266	18

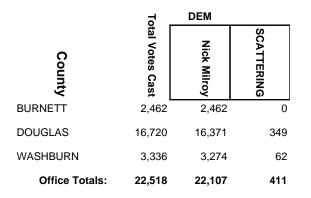
#### **2016 General Election**



### **2016 General Election**

	7	REP	DEM	
County	Fotal Votes Cast	Scott S. Krug	David Gorski	SCATTERING
ADAMS	4,133	2,330	1,800	3
PORTAGE	1,747	1,066	678	3
WAUSHARA	5,913	3,871	2,042	0
WOOD	16,464	8,705	7,759	0
Office Totals:	28,257	15,972	12,279	6

## 2016 General Election



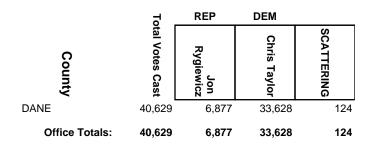
## WEC Canvass Reporting System County by County Report 2016 General Election

	J DEM				
County	Total Votes Cast	Beth Meyers	SCATTERING		
ASHLAND	6,115	6,051	64		
BAYFIELD	7,230	7,226	4		
DOUGLAS	521	509	12		
IRON	2,251	2,215	36		
PRICE	5,024	5,024	0		
SAWYER	703	694	9		
VILAS	925	905	20		
Office Totals:	22,769	22,624	145		

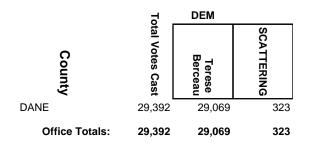
## **2016 General Election**

	5	REP	DEM	
County	Total Votes Cast	Romaine Robert Quinn	Joe Huftel	SCATTERING
BARRON	22,330	13,809	8,513	8
BURNETT	104	65	39	0
DUNN	320	203	117	0
POLK	1,382	885	497	0
ST. CROIX	306	214	91	1
WASHBURN	4,247	2,610	1,637	0
Office Totals:	28,689	17,786	10,894	9


#### **2016 General Election**




## **2016 General Election**



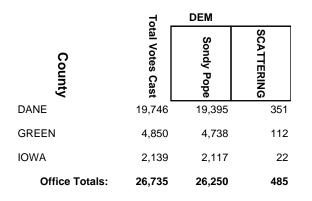
#### **2016 General Election**



#### **2016 General Election**



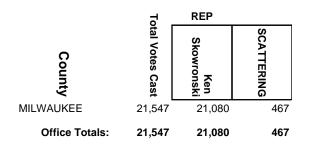
### **2016 General Election**



## 2016 General Election

	T		DEM	
County	Total Votes Cast	David J. Moore	Dave Considine	SCATTERING
COLUMBIA	6,971	2,834	4,128	9
DANE	3,567	1,346	2,220	1
IOWA	1,141	453	687	1
SAUK	16,870	6,632	10,235	3
Office Totals:	28,549	11,265	17,270	14

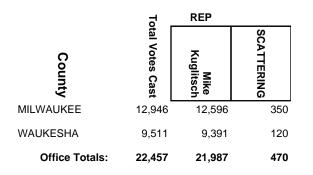
#### **2016 General Election**




## **2016 General Election**

	7	REP	
County	Total Votes Cast	Chuck Wichgers	SCATTERING
MILWAUKEE	3,406	3,319	87
RACINE	5,100	5,100	0
WALWORTH	388	381	7
WAUKESHA	18,029	17,796	233
Office Totals:	26,923	26,596	327

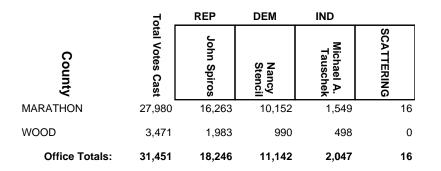
### **2016 General Election**



#### **2016 General Election**




#### 2016 General Election



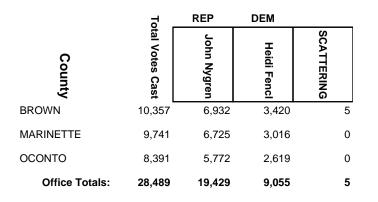
## **2016 General Election**

	7	REP	DEM	
County	Total Votes Cast	James W. Edming	Elizabeth Riley	SCATTERING
CLARK	289	178	111	0
MARATHON	2,712	1,893	817	2
RUSK	6,994	5,050	1,943	1
SAWYER	7,670	4,379	3,286	5
TAYLOR	9,080	6,679	2,397	4
Office Totals:	26,745	18,179	8,554	12


#### **2016 General Election**




#### **2016 General Election**



### **2016 General Election**



## **2016 General Election**




## **2016 General Election**

			DEM	
County	Treig E. Pronschinske		Chris Danou	SCATTERING
BUFFALO	6,634	3,622	3,011	1
JACKSON	7,446	3,629	3,813	4
TREMPEALEAU	12,087	6,354	5,716	17
Office Totals:	26,167	13,605	12,540	22


## 2016 General Election

	5	REP	
County	Total Votes Cast	Warren Petryk	SCATTERING
BUFFALO	153	152	1
DUNN	1,654	1,654	0
EAU CLAIRE	8,622	8,303	319
PEPIN	2,870	2,870	0
PIERCE	11,365	11,313	52
ST. CROIX	6	6	0
Office Totals:	24,670	24,298	372

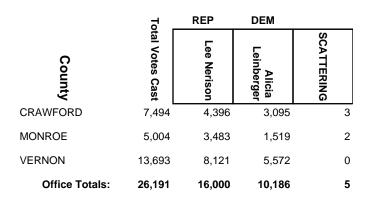
#### **2016 General Election**




#### **2016 General Election**




#### **2016 General Election**



#### **2016 General Election**



#### **2016 General Election**



### 2016 General Election

